OFFICE OF RESEARCH AND INFORMATION

Labor Market Spotlight

Foreign-born Population

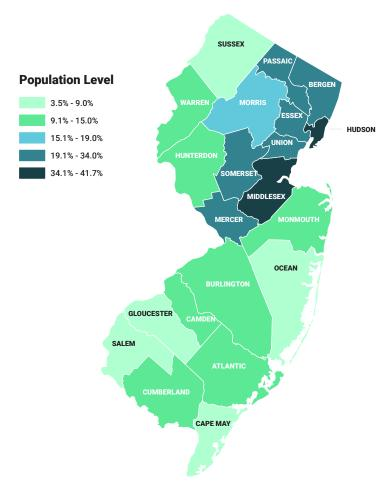
Issue No. 10, Volume 1: December 2023



New Jersey embraces cultural diversity and celebrates the 2.2 million immigrants who call our state home. Nearly half of the state's immigrants (48.1%) come from Latin America. Middlesex and Hudson counties contain the largest immigrant populations in the state. Foreign-born workers are predominantly employed in education, healthcare, and social services. More than two in five (41.3%) hold a bachelor's degree or higher, comparable to the state's native-born population.

The proportion of foreign-born residents from Europe is decreasing, whereas it is rising for those from Latin American and African countries. The gender distribution is almost evenly split, except for those from the Caribbean (45% male, 55% female) and Central American (54% male, 46% female).

Foreign-born Population by County



Foreign-born Population by Country	
Country of Origin	Percent of Foreign-born Population
India	12.4%
Dominican Republic	9.8%
Mexico	5.0%
China	4.9%
Ecuador	4.9%
Colombia	4.4%
Philippines	3.9%
Korea	3.1%
Peru	2.7%
Brazil	2.3%

Roughly one in five foreign-born residents are from India or the Dominican Republic.

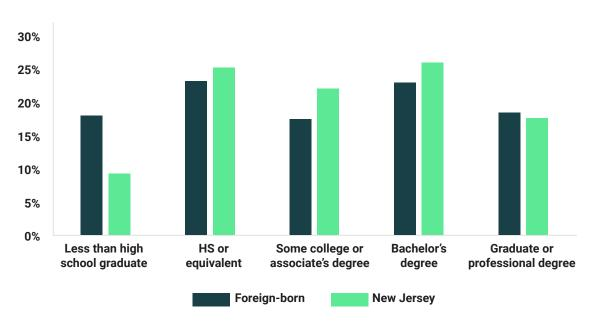
2.2M	Foreign-born residents
48.1%	Share from Latin America
42.6%	Work in management, sciences, business, or arts occupations
46.9	Median age (6.5 years older than the median age of New Jersey's population as a whole)



Office of Research and Information

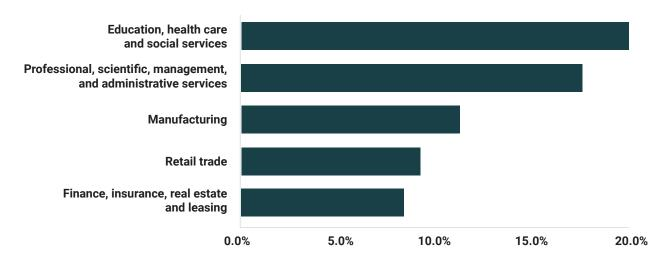
NJ.GOV/LABOR/DATA





Overall, the educational attainment of foreign-born individuals is similar to the statewide average.

Top Industries for Foreign-born Residents



Foreign-born residents play a crucial role in certain New Jersey industries, most notably in the education, health care, and professional services sectors. These industries typically require employees to hold advanced certifications or degrees.

Technical Note: The data in this report are from the US Census Bureau's American Community Survey (ACS) 2022 1-year estimates.

The New Jersey Department of Labor and Workforce Development's (NJDOL) Office of Research and Information is the singular solution for labor market data needs, combining the power of data and marketing materials to deliver evidence-based research. Our team of local and industry specialists provide technical assistance and information that highlights key New Jersey economic status, such as employment, wages, occupation, workplace safety, and labor force participation.

This workforce product was funded by a grant awarded by the U.S. Department of Labor's Employment and Training Administration. The product was created by the grantee and does not necessarily reflect the official position of the U.S. Department of Labor. The Department of Labor makes no guarantees, warranties, or assurances of any kind, express or implied, with respect to such information, including any information on linked sites and including, but not limited to, accuracy of the information or its completeness, timeliness, usefulness, adequacy, continued availability, or ownership. This product is copyrighted by the institution that created it. Internal use by an organization and/or personal use by an individual for non-commercial purposes is permissible. All other uses require the prior authorization of the copyright owner.